





**APTIKOM** 

https://icic-aptikom.org



# 2021 Sixth International Conference on Informatics and Computing (ICIC)

Jakarta, Indonesia

(Virtual Conference)

November 3-4, 2021

ISBN: 978-1-6654-2155-3

# 2021 Sixth International Conference on Informatics and Computing (ICIC)

Jakarta, Indonesia (Virtual) Phone: +6281384175979 Email: contact@icic-aptikom.org Website: https://icic-aptikom.org November 3-4, 2021

ISBN: 978-1-6654-2155-3

# 2021 Sixth International Conference on Informatics and Computing (ICIC)

Copyright ©2021 by the Institute of Electrical and Electronics Engineers, Inc. All rights reserved.

# **Copyright and Reprint Permission**

Abstracting is permitted with credit to the source. Libraries are permitted to photocopy beyond the limit of U.S. copyright law, for private use of patrons, those articles in this volume that carry a code at the bottom of the first page, provided that the per-copy fee indicated in the code is paid through the Copyright Clearance Center, 222 Rosewood Drive, Danvers, MA 01923.

Other copying, reprint, or reproduction requests should be addressed to IEEE Copyrights Manager, IEEE Service Center, 445 Hoes Lane, P.O. Box 1331, Piscataway, NJ 08855-1331.

ISBN: 978-1-6654-2155-3

Additional copies of this publication are available from Curran Associates, Inc. 57 Morehouse Lane Red Hook, NY 12571 USA +1 845 758 0400 +1 845 758 2633 (FAX)

# WELCOME MESSAGE FROM HEAD OF APTIKOM



# Assalamualaikum warahmatullahi wabarakatuh

A new life style is here. Landscape of things are changed. Technology of industrial revolution 4.0 and Covid-19 become the triggering factors to radical changes. Everything becomes data. Automation systems flourish to capitalize the digital life. Playing field of workforces also changed, from traditional workforces to digital workforces. More digital skills set are needed in order to capitalize and respond to the challenges and opportunities in this disruptive situation.

This ICIC 2021 presents and discusses how these landscapes of things and workforces are changing and what are the skills set needed for Indonesians' workforce. A radical change is needed in our educational systems. Besides that, data business driven should be established in order to improve performances. In order to survive and gain competitive advantages, we have to expedite the digital transformation. All those issues become the main reason of ICIC 2021 choose the theme of this year conference "Empowering Artificial Intelligence to Accelerate Digital Transformation in the Era of the Industrial Revolution 4.0".

We are very optimistic, through this conference and with all coordinated efforts in education, research and development, and community services, we can contribute significantly to science and technology advancement in Indonesia, and be ready to welcome society 5.0.

Welcome to join ICIC 2021

Thank You

Prof. Ir. Zainal Arifin Hasibuan, PhD. Head of APTIKOM

# **MESSAGE FROM THE GENERAL CHAIR**



It is my great pleasure to warmly welcome you to the Sixth International Conference on Informatics and Computing (ICIC 2021) held for the second time, ONLINE. The ICIC is a conference series which is conducted annually by APTIKOM, the Indonesian Association of Higher Education in Informatics and Computing. This year the main theme of the conference is "Empowering Artificial Intelligence to Accelerate Digital Transformation in the Era of the Industrial Revolution 4.0", with an intention to bring up more awareness in our society on the importance of Artificial Intelligence in the current era and beyond.

The ICIC conference series as a flagship conference of APTIKOM serves as an arena for academicians and their students, experts and practitioners from the industry to meet, present, and have fruitful discussions on their research works, ideas, and papers in the wide areas of Computing which covers Computer Science, Information Systems, Information Technology, Software Engineering, and Computer Engineering. The conference is set to provide opportunities for participants from both academia and industry to share and exchange knowledge as well as the cutting-edge development in the computing field. It is expected that the ICIC participants will be able to take away new thinking and horizon from this conferential meeting to further their works in the area.

There are 164 papers submission and only 80 papers are accepted which is around 48% acceptance rate only. The accepted papers will be presented in one of the 8 regular parallel and tracks sessions and will be published in the conference proceedings volume. The diversity of authors come from 6 different countries.

All accepted papers are submitted to IEEE Xplore. IEEE Conference Number: ## 54025. Catalog Number: CFP21G52-ART ISBN: 978-1-6654-2155-3

On behalf of the ICIC 2021 organizers, we wish to extend our warm welcome and would like to thank for all Keynote Speakers, Reviewers, Authors, and Committees, for their effort, guidance, contribution and valuable support. We would like to also extend our gratitude to IEEE Indonesia Section for technically co-sponsored this event.

I wish you all a most wonderful, enjoyable, and productive conference in this ICIC 2021.

Thank you.

Wa billahi taufiq wal hidaayah. Wallahul muwaffiq ila aqwamit tharieq.

Wasalaamu 'alaykum warahmatullahi wabarakaatuh.

## Yusuf Durachman

# **Organizing Chair**

# THE COMMITTEE OF ICIC 2021

## **Steering Committee**

Zainal Arifin Hasibuan, Dian Nuswantoro University, Indonesia Achmad Benny Mutiara, Gunadarma University, Indonesia

## **General Chair**

Yusuf Durachman, UIN Syarif Hidayatullah Jakarta, Indonesia

# **Program Co-Chairs**

Ahmad Nizar Hidayanto, Universitas of Indonesia, Indonesia Husni Teja Sukmana, UIN Syarif Hidayatullah Jakarta, Indonesia Prihandoko, Gunadarma University, Indonesia

# **Treasurer/Financial Chairs**

Dadang Hermawan, STIKOM Bali Institute of Technology and Business, Indonesia Cecilia Esti Nugraheni, Parahyangan Catholic University, Indonesia

## **Collaboration & Sponsorship Committee Chair**

Nina Kurnia Hikmawati, APTIKOM

## **Publication Co-Chairs**

Dwiza Riana, Nusa Mandiri University, Indonesia Dewi Khairani, UIN Syarif Hidayatullah Jakarta, Indonesia Dian Syafitri, Bumigora University, Indonesia

## **Publicity & Public Relation Co-Chairs**

Solikin, University of Bina Insani, Indonesia Hanny Hikmayanti Handayani, University of Buana Perjuangan Karawang, Indonesia Yuhandri, University of Putra Indonesia YPTK Padang, Indonesia

#### **Technical Program Committee (TPC) Chair**

Achmad Nizar Hidayanto, Universitas of Indonesia, Indonesia Husni Teja Sukmana, UIN Syarif Hidayatullah Jakarta, Indonesia Suryono, University of Diponegoro, Indonesia Muhammad Zarlis, University of North Sumatera, Indonesia

## **Organizing Committee Co-Chairs**

SY Yuliani, Widyatama University, Indonesia Doni Purnama Alamsyah, Binus University, Indonesia

## Web Development

Dewi Khairani, UIN Syarif Hidayatullah Jakarta, Indonesia Deden Wahiddin, University of Buana Perjuangan Karawang, Indonesia

#### Multimedia Committee

Achmad Rifai, Nusa Mandiri University Deni Gunawan, Universitas Bina Sarana Informatika Roby Aziz Zuama, Universitas Bina Sarana Informatika Syaifur Rahmatullah, Nusa Mandiri University Achmad Baroqah Pohan, Universitas Bina Sarana Informatika

# **TPC MEMBER**

Aang Subiyakto, UIN Syarif Hidayatullah Jakarta, Indonesia Abdul Wahab Abdul Rahman, International Islamic University Malaysia Abdullah Alkalbani University of Buraimi, Sultanate of Oman Achmad Benny Mutiara, Guadarma University, Indonesia Achmad Nizar HIdayanto, Universitas Indonesia, Indonesia Adamu Ibrahim, International Islamic University Malaysia, Malaysia Agus Buono, Bogor Agricultural University, Indonesia Agus Hardjoko, Gajah Mada University, Indonesia Ahmad Nurul Fajar, Bina Nusantara University, Indonesia Ahmad Zeki, Bahrain University, Bahrain Akram M. Zeki, International Islamic University Malaysia, Malaysia Alamin Mansouri, Universite de Bourgogne, France Amil Ahmad Ilham, Hasanudin University, Indonesia Anton Satria Prabuwono, King Abdul Azziz University, Saudi Arabia Andree E. Widjaya, Pelita Harapan University, Indonesia Aries Susanto, UIN Syarif Hidayatullah Jakarta, Indonesia Asep Juarna, Gunadarma University, Indonesia Ayu Purwarianti, Bandung Institute of Technology, Indonesia Bharanidharan Shanmugam, University of Darwin, Australia Dedi Iskandar Inan, University of Technology, Sydney Dedy Syamsuar, Universitas Bina Darma, Indonesia Didi Rosiyadi, Indonesian Institute of Science, Indonesia Doni Purnama Alamsyah, Bina Nusantara, Indonesia Dwiza Riana, Nusa Mandiri University, Indonesia Cecilia Nugraheni, Parahyangan Chatolic University, Indonesia Christophoros Nikou, University of Ioannina, Greece Darmawan Napitupulu, University of Indonesia, Indonesia Edi Surya Negara, Universitas Bina Darma, Indonesia Eko Kuswardono Budiardjo, University of Indonesia, Indonesia Eri Prasetyo Wibowo, Gunadarma University, Indonesia Ernastuti, Gunadarma University, Indonesia Evizal Abdul Kadir, Universitas Islam Riau, Indonesia Frederic Ezerman, Nanyang Technological Univiversity, Singapore Fredy Purnomo, Binus University, Indonesia H. Dawid, Universitaet Bielefeld, Germany Henderi, Universitas Raharja, Indonesia Heru Suhartanto, University of Indonesia, Indonesia Husni Teja Sukmana, UIN Syarif Hidayatullah Jakarta, Indonesia Indra Budi, University of Indonesia Ismail Khalil, Johannes Kepler University, Linz, Austria Joko Santoso, University of Atma Jaya Jogjakarta, Indonesia Kridanto Surendro, Bandung Institute of Technology, Indonesia Lintang Yuniar Banowosari, Gunadarma University, Indonesia Lukito Edi Nugroho, Gajah Mada University, Indonesia Leon Andretti Abdillah, Bina Darma University Media Anugrah Ayu, Sampoerna University, Indonesia Meyliana, Bina Nusantara University, Indonesia Michel Paindavoine, Burgundy University, France

Moedjiono, Budi Luhur University, Indonesia Mohammad Essaaidi, Chair of IEEE Morocco Section, Morocco Mohammad Iqbal, Universite de Bourgogne and Gunadarma University Indonesia Muhammad Izman Herdiansyah, Universitas Bina Darma, Indonesia Muhammad Qomarul Huda, UIN Syarif Hidayatullah Jakarta, Indonesia Mohammad Syafrullah, Universitas Budi Luhur Jakarta, Indonesia Muhammad Zarlis, University of Sumatera Utara, Indonesia Murni Mahmud, International Islamic University Malaysia, Malaysia Naufal M. Saad, Universiti Teknologi Petronas, Malaysia Normaziah Azis, International Islamic University Malaysia, Malaysia Norshida Mohammad, Prince University, Saudi Arabia Nurhayati, UIN Syarif Hidayatullah Jakarta, Indonesia Okfalisa, Aptikom Paulus Insap Santosa, Gajah Mada University, Indonesia Prihandoko, Gunadarma University, Indonesia Rahmadya Handayanto, Universitas Islam 45, Indonesia Retantyo Wardoyo, Gadjah Mada University, Indonesia Rila Mandala, Bandung Institute of Technology, Indonesia Rizal Munadi, Syah Kuala University, Indonesia Robby Kurniawan Harahap, Gunadarma University, Indonesia Sabir Jacquir, Universite de Bourgogne, France Said Hasibuan, IBI Darmajaya, Indonesia Salwani BTE Mohd Daud, Universiti Teknologi Malaysia, Malaysia Sandy Kosasi, STMIK Pontianak, Indonesia Sarif Madenda, Gunadarma University, Indonesia Sardjoeni Moedjiono, Universitas Budi Luhur, Indonesia Shelvie Neyman, Institut Pertanian Bogor, Indonesia Sunny Arief, STMIK Jakarta STI&K, Indonesia Suprivanto, Gunadarma University, Indonesia Suryono, Diponegoro University, Indonesia Syafuddin, STIE Sebelas April, Indonesia Teddy Mantoro, Sampoerna University, Indonesia Tole Sutikno, Ahmad Dahlan University, Indonesia Tri Handhika, Gunadarma University, Indonesia Tri Kuntora Priyambodo, Gadjah Mada University, Indonesia Tubagus Maulana Kusuma, Gunadarma University, Indonesia Untung Rahardja, Universitas Raharja, Indonesia Vincent Vajnovzski, Universite de Bourgogne, France Waralak Siricharoen, University of the Thai Chamber of Commerce, Thailand Wendi Usino, Budi Luhur University, Indonesia Widya Cholil, Universitas Bina Darma, Indonesia Wisnu Jatmiko, University of Indonesia, Indonesia Youssef Zaz, Abdelmalek Essaadi University, Morocco Yusuf Durachman, UIN Syarif Hidayatullah Jakarta, Indonesia Yusuf Yudi Prayudi, Universitas Islam Indonesia, Yogjakarta, Indonesia Yana Aditia Gerhana, UIN Sunan Gunung Djati Bandung Zainal A. Hasibuan, Universitas Dian Nuswantoro, Indonesia

# TABLE OF CONTENT

	FRONT MATTER	ii-iv
	PREFACE	v
	COMMITTEES	vi-xi
	TABLE OF CONTENT	xii-xix
1	Adapting The User-Centered Cognitive Walkthrough (UC-CW) for Assessing the User Experience of Smart Regency Mobile-Apps Service in Indonesia Aang Kisnu Darmawan, Daniel Oranova Siahaan, Tony Dwi Susanto, Achmad Nizar Hidayanto, A'ang Subiyakto, Tony Yulianto	1-7
2	Adaptation of the meCUE 2.0 Version for User Experience(UX) Measurement Approach into Indonesian Context Aang Kisnu Darmawan, Mohammad Bhanu Setyawan, Adi Fajaryanto Cobantoro, Fauzan Masykur, Agus Komarudin, Mohammad Waail al Wajieh	8-14
3	Implementation of Deep Learning in Order to Detect Inapposite Mask User Ryan Gusti Nugraha, Mochamad Yoga Wibowo, Prasetyo Ajie, Hanny Hikmayanti Handayani, Ahmad Fauzi, Anis Fitri Nur Masruriyah	15-21
4	Risk Mapping against Cyber Attack Trend in the Perspective of National Defense and Military Sector in Indonesia Richardus Eko Indrajit, Marsetio, Rudy AG Gultom, Pujo Widodo, Resmanto W. Putro, Pantja Djati, Siswo Hadi, Budi Pramono, Luhut Simbolon	22-29
5	The Taxonomy of Cyber Threats to National Defense and Security Richardus Eko Indrajit, Marsetio, Rudy AG Gultom, Pujo Widodo, Resmanto W. Putro, Pantja Djati, Siswo Hadi, Budi Pramono, Luhut Simbolon	30-38
6	Unraveling the Complexity of Developing a National Cyber Defense Sovereignty Policy: A Case Study of Indonesia Richardus Eko Indrajit, Marsetio, Rudy AG Gultom, Pujo Widodo, Resmanto W. Putro, Pantja Djati, Siswo Hadi, Budi Pramono, Luhut Simbolon	39-46
7	Analysis of IoT Adoption on Trucking Logistics in Various Industry in Indonesia Bayu Yasa Wedha, Daniel Avian Karjadi, Erick Dazki, Handri Santoso, Richardus Eko Indrajit	47-54

8	Analysis of Teacher and Student Responses to the Use of a Web- based Learning Management System (LMS) during COVID-19 Pandemic <i>Gladys Indri Putri, Nuryadin, Richardus Eko Indrajit, Erick Dazki, Handri Santoso</i>	55-60
9	Health Care Mobile Application Development for Sub-District Primary Health Care: How and Why <i>Eka Miranda, Mediana Aryuni, Richard, Adrian Giovanny Tanara</i>	61-67
10	Heart Disease Classification Model Using K-Nearest Neighbor Algorithm Ben Rahman, Harco Leslie Hendric Spits Warnars, Boy Subirosa Sabarguna, Widodo Budiharto	68-72
11	Fuzzy Multi-Criteria Decision Making for Optimization of Housing Construction Financing <i>Muhammad Yoma Putra Perdanan, Arini, Andrew Fiade, lik Muhamad Malik Matin</i>	73-78
12	Image Authentication Application with Blockchain to Prevent and Detect Image Plagiarism Andi, Carles Juliandy, Robet, Octara Pribadi, Robby Wijaya	79-85
13	Scrum Team Ownership Maturity Analysis on Achieving Goal Dennis Michael, Erick Dazki, Handri Santoso, Richardus Eko Indrajit	86-91
14	Automatic Requirements Engineering Model using Goal-Oriented Modelling with Text Pre-Processing Technique Rosa Delima, Retantyo Wardoyo, Khabib Mustofa	92-100
15	Artificial Intellegence Approach For BAZNAS Website Using K- Nearest Neighbor (K-NN) Yuslena Sari, Mutia Maulida, Johan Wahyudi, Endi Gunawan	101-105
16	Implementation of Background Subtraction for Counting Vehicle Using Mixture of Gaussians with ROI Optimization Hutomo Try Wibowo, Eri Prasetyo Wibowo, Robby Kurniawan Harahap	106-112
17	Examining the Adoption of Mobile Payment Service: Expectation Confirmation Model with Trust <i>Albertus Dwiyoga Widiantoro, Bernardinus Harnadi, FX Hendra Prasetya</i>	113-118
18	Adaptive Rule from the Philosophy of Science Viewpoint Erna Hikmawati, Kridanto Surendro	119-126

19	Analysis Effect of User Experience on Understanding Rate of Student Using Academic Information System in Higher Education with Honeycomb Method <i>M. Gilvy Langgawan Putra, Rama Yogaswara, M. Ihsan Alfani Putera</i>	127-133
20	Convolutional Neural Network for Predicting Sentiment: Case Study in Tourism Muhammad Rifki Rusandi, Edi Sutoyo, Vandha Pradwiyasma Widartha	134-139
21	LSTM-based Deep Learning Architecture of Tourist Review in Tripadvisor Afina Ramadhani, Edi Sutoyo, Vandha Pradwiyasma Widartha	140-146
22	Monetization Model Suggestion of Islamic Education Technology Application Bryanza Novirahman, Yudho Giri Sucahyo, Arfive Gandhi	147-154
23	Classification of Chili Leaf Disease Using the Gray Level Co- occurrence Matrix (GLCM) and the Support Vector Machine (SVM) Methods <i>Yuslena Sari, Andreyan Rizky Baskara, Rika Wahyuni</i>	155-159
24	Implementation of Text Mining for Sentiment Analysis of Online Lectures During the Covid-19 Pandemic <i>El Miana Assni Ernamia, Asti Herliana, Doni Purnama Alamsyah</i>	160-165
25	A Fuzzy Rule-Based Fog-Cloud for Control the Traffic Light Duration Based On-road Density <i>Arif Wicaksono Septyanto, Isnaini Rosyida, Suryono</i>	166-172
26	Development of WebGIS of the Level of Community Participation in Flood Mitigation and Preparedness in Indonesia Jakiatin Nisa, Mirza Desfandi, Tri Suryaningsih	173-179
27	Factors Impact E-Learning System in Higher Education in Indonesia Inayatulloh, Enggal Sriwardiningsih, Novingky Ferdinand, Maisyarah Rahmi Hasan, Ni Luh Ariningsih Sari, Yenny Desnelita	180-186

28	Happy Hypoxia Early Detection Tool in IoT Based for COVID-19 Patients Using SpO2 Sensor, Body Temperature and Electrocardiogram (ECG) <i>Wanda Vernandhes, N.S Salahuddin, R.R Sri Poernomo Sari, Trini Saptariani</i>	187-192
29	Management of Access Control for Decentralized Online Educations using Blockchain Technology Lista Meria, Qurotul Aini, Nuke Puji Lestari Santoso, Untung Rahardja, Shofiyul Millah	193-199
30	Internet of Things-based Early Warning Car Theft Security System Using Smartphones Zaenal Mutaqin Subekti, Suhadi Suhadi, Ramdani Ramdani, Amat Suroso, Rudi Budi Agung, Miftakhus Surur	200-205
31	Comparison of Baseline Reduction Methods for Emotion Recognition Based On Electroencephalogram Signals I Made Agus Wirawan, Retantyo Wardoyo, Danang Lelono, Sri Kusrohmaniah	206-213
32	The Technology Acceptance Model on Electronic Letter (E-Letter) Application Nashrul Hakiem, Herlino Nanang, Asep Taufik Muharram, Velia Handayani, lik Muhamad Malik Matin, Siti Ummi Masruroh	214-218
33	Smart Mall to Reduce Crowds During the COVID- 19 Pandemic MS Hasibuan, Nathan Nurdadyansyah, Muhammad Yogi, Arkham Muhammad Naufal	219-223
34	Internet of Things-based Analysis of Factory Production Machine Damage Detection System Model Using Case-Based Reasoning Method <i>Marisa Marisa, Suhadi Suhadi, Muhamad Nur, Prima Dina Atika, Sugiyatno</i> <i>Sugiyatno, Davi Afandi</i>	224-232
35	Design of Blockchain Implementation for Supervision of Vaccine Distribution: Indonesia Case <i>Lukman Rosyidi, Warsono, Muh. Syaiful Romadhon</i>	233-239
36	Fuzzy-based Dynamic Reward for Discovery Activity in Appreciative Serious Game Hanny Haryanto, Aripin, Acun Kardianawati, Umi Rosyidah, Erna Zuni Astuti, Erlin Dolphina	240-244

37	Knowledge Reuse Evaluation in Software Development : A Case Study on a Startup Company Yosua Bisma Putrapratama, William Adjandra, Adhitia Wiraguna, Dana Indra Sensuse, Nadya Safitri	245-252
38	Multiple Criteria Decision Making Based on VIKOR for Productive Economic Endeavors Distribution Problem Irvanizam Irvanizam, Natasya Azzahra, Inayatur Nadhira, Zulfan Zulfan, Muhammad Subianto, Intan Syahrini	253-259
39	Neural Network Optimization for Prediction of Student Study Period Arif Dwi Laksito, Ainul Yaqin, Sumarni Adi, Mardhiya Hayaty	260-265
40	Prototype Blockchain Based Smart Contract For Freelance Marketplace System Irawan Afrianto, Christover Ramanda Moa, Sufa Atin	266-274
41	SMOTE for Handling Imbalanced Data Problem : A Review Gede Angga Pradipta, Retantyo Wardoyo, Aina Musdholifah, I Nyoman Hariyasa Sanjaya	275-283
42	A Study on Autonomous Drone Positioning Method Fabianaugie Jametoni, Dany Eka Saputra	284-289
43	Extending ECM with Quality Factors to Investigate Continuance Intention to Use E-learning FX Hendra Prasetya, Bernardinus Harnadi, Albertus Dwiyoga Widiantoro, Agus Cahyo Nugroho	290-297
44	User Sentiment Analysis in the Fintech OVO Review Based on the Lexicon Method <i>Albertus Dwiyoga Widiantoro, Adi Wibowo, Bernardinus Harnadi</i>	298-302
45	Vehicles Position Tracking in Parking lots Using KNearest Neighbor and Fingerprinting Based on RSSI Bluetooth Adi Suheryadi, Willy Permana Putra, Muhammad Anis Al Hilmi, Kurnia Adi Cahyanto, Firdaus	303-309
46	Avoiding Lookup Table in AES Algorithm Ragiel Hadi Prayitno, Sunny Arief Sudiro, Sarifuddin Madenda	310-316
47	Design and Simulation of Antipodal Vivaldi Antenna(AVA) At 2.6 GHz For 5G Communication Optimation Andreas Renaldy D, Eri Prasetyo Wibowo	317-323

48	Processing Speed Comparison of the Least Significant Bit (LSB) Steganography Algorithm on FPGA and Matlab Bayu Kumoro Yakti, Sarifuddin Madenda, Sunny Arief Sudiro, Purnamawan Musa	324-331
	The Role of Indonesian Education-based Startup in Enhancing the Learning Quality of High School Students in COVID-19 Pandemic Era	
49	Akmal Silva Pratama, Eidelina Maghfirah, Faiz Ramadhan, Raudhatul Zannah AS, Joharotul Jamilah	332-338
50	Text Preprocessing Impact for Sentiment Classification in Product Review <i>Murahartawaty Arief, Mustafa Bin Matt Deris</i>	339-346
	IndoAlgae: The Database of Indonesian Native Strains of Potential Marine Algae	
51	Foni Agus Setiawan, Puji Rahmadi	347-352
52	Classification of Batik Authenticity Using Convolutional Neural Network Algorithm with Transfer Learning Method Farrel Athaillah Putra, Dwi Anggun Cahyati Jamil, Briliantino Abhista Prabandanu, Suhaili Faruq, Firsta Adi Pradana, Riqqah Fadiyah Alya, Heru Agus Santoso, Farrikh Al Zami, Filmada Ocky Saputra	353-359
53	Verifying Waste Disposal Practice Problems of Rural Areas In Indonesia Using the Apriori Algorithm Aa Zezen Zaenal Abidin, Mohd. Fairuz Iskandar Othman, Aslinda Hassan, Yuli Murdianingsih, Usep Tatang Suryadi, Zulkiflee Muslim	360-367
54	Face Recognition-based Door Locking System with Two-Factor Authentication Using OpenCV <i>Muhammad Arif Azhari Halim, Mohd. Fairuz Iskandar Othman, Aa Zezen Zaenal</i> <i>Abidin, Erman Hamid, Norharyati Harum, Wahidah Md Shah</i>	368-375
55	Stroke Disease Analysis and Classification Using Decision Tree and Random Forest Methods Desy Ika Puspitasari, Al Fath Riza Kholdani, Adani Dharmawati, Muhammad Edya Rosadi, Windha Mega Pradnya Dhuhita	376-380
50	Design and Implementation of an Emergency Pregnancy Referral System Using Rule-Based Expert System Forward Chaining Method	381 306
56	Siska Puspitaningsih, Suryono, Farikhin	381-386

xvii

57	The Effectiveness of Dynamic Programming with Combination of Forward-Backward Method Banteng Widyantoro, Arini, Husni Teja Sukmana, lik Muhamad Malik Matin, Dewi Khairani	387-392
58	Determine Felder Silverman Learning Style Model using Literature Based and K-Means Clustering Arief Hidayat, Kusworo Adi, Bayu Surarso	393-399
59	Design and Development Hands-On Vulnerable Web Application as a Software Security Educational Media <i>Riama Kristallia, Hermawan Setiawan, Siti Manayra Sabiya</i>	
60	Design and Development of Information Sharing and Analysis Center (ISAC) as an Information Sharing Platform Intan Maratus Sholihah, Hermawan Setiawan, Olga Geby Nabila	407-413
61	Sarcasm Detection of Tweets in Indonesian Language Using Long Short-Term Memory Suko Tyas Pernanda, Moh Edi Wibowo, Nur Rokhman	414-420
62	Designing Early Warning System for Course Completion using Learning Management System Amalia Rahmah	421-426
63	Latent Dirichlet Allocation for Medical Records Topic Modeling: Systematic Literature Review <i>M. Mustakim, Retantyo Wardoyo, Khabib Mustofa, Gandes Retno Rahayu</i>	427-434
64	A Communication Assistant Application for the Deaf Apriandy Angdresey, Ivana Valentine Masala, Vivie Deyby Kumenap, Michael George Sumampouw, Kristian Alex Dame, Ivan Daniel Reynaldo Riady	435-441
65	Malaria Classification Using Convolutional Neural Network: A Review Doni Setyawan, Retantyo Wardoyo, Moh Edi Wibowo, E. Elsa Hardiana Murhandarwati	442-451
66	The Rise Efficiency of Coronavirus Disease Classification Employing Feature Extraction Anis Fitri Nur Masruriyah, Hasan Basri, Hanny Hikmayanti Handayani, Ahmad Fauzi, Ayu Ratna Juwita, Deden Wahiddin	452-458

<mark>67</mark>	Prediction Of Paddy Plant Height With Vermicompost Fertilizer Treatment On Tidal Land Using ANFIS Method Abdul Rahman, Ermatita, Dedik Budianta, Abdiansah	<mark>459-464</mark>
68	K-Means Algorithm and Levenshtein Distance Algorithm For Sentiment Analysis of School Zonation System Policy Muhammad Haris Al Farisi, Arini, Luh Kesuma Wardhani, lik Muhamad Malik Matin, Yusuf Durachman, Rosa Adelina	465-471
69	The Predictor of Costumer Loyalty of Online-Based Transportation Application Mohamad Ikbal Albana, Akhmad Baidun, Rena Latifa, Muthia Rahmah	472-478
70	Sustainable Learning Micro-Credential using Blockchain for Student Achievement Records Bambang Mardisentosa, Untung Rahardja, Kenita Zelina, Fitra Putri Oganda, Marviola Hardini	479-485
71	Legality On Digital Document Using Blockchain Technology: An Exhaustive Study Ari Pambudi, Suryari Purnama, Tsara Ayuninggati, Nuke Puji Lestari Santoso, Anggun Oktariyani	486-492

# AUTHOR INDEX

493-498

# Prediction Of Paddy Plant Height With Vermicompost Fertilizer Treatment On Tidal Land Using ANFIS Method

1<sup>st</sup> Abdul Rahman Department of Informatics Multi Data Palembang University Palembang, Indonesia arahman@mdp.ac.id 2<sup>nd</sup> Ermatita Department of Information Systems Sriwijaya University Palembang, Indonesia ermatitaz@yahoo.com 3<sup>rd</sup> Dedik Budianta Department of Soil Science Sriwijaya University Palembang, Indonesia dedikbudianto@yahoo.com

4<sup>th</sup> Abdiansah Department of Informatics Engineering Sriwijaya University Palembang, Indonesia abdiansah@unsri.ac.id

*Abstract*— The main problem in tidal land is high soil acidity, and the availability of nutrients in the soil is relatively low. Utilization of local resource vermicompost is used to improve soil conditions in tidal lands in order to increase crop yields. The parameter of paddy plant height has a very high correlation with paddy yields. This study aims to implement the ANFIS method to predict paddy plant height based on the treatment of vermicompost organic fertilizer. The dataset used for ANFIS training was taken directly from the observation data on the height of the paddy plant and the results of soil laboratory tests. The ANFIS process consists of 5 inputs consisting of fertilizer treatment, pH, N, P, K, and one output, namely paddy plant height. The results obtained from the training data process are that there are 486 rules and the error rate using MAPE is 3.53%, or the accuracy level of the prediction results is 96.47%.

#### Keywords—ANFIS, Prediction, Paddy, Vermicompost

#### I. INTRODUCTION (*HEADING 1*)

There are many obstacles and problems in the use of tidal swampland for the cultivation of food crops, especially paddy, including poor soil, acidic soil conditions, the presence of pyrite content, high levels of Al, Fe, Mn, and organic acids, poor P, slightly containing basic cations such as Ca, K, Mg, and suppressed microbial activity [1]. The main problems in tidal land for plant growth are saturated water conditions and anaerobic roster, the presence of pyrite or sulfide materials, highly acidic soil reactions, Al, Fe, and Mn toxicity, as well as high N, P, K, Ca, and Mg contents. still low[2][3][4][5]. Organic fertilizers have many benefits, including they can improve the structure of clay to be lighter, can increase the binding capacity of sandy soils so that the soil does not crumble, can increase soil water holding capacity, and increasing soil binding capacity for nutrients. Organic fertilizers contain complete nutrients, although, in small amounts (the amount of these nutrients depends on the ingredients of organic fertilizers), organic fertilizers also help the process of weathering minerals, such as providing food availability for microbes, reducing the activity of harmful microorganisms, and neutralizing soil pH [6]. The process by which earthworms are used to convert organic matter into humus-like material is known as vermicompost. Some researchers throughout the world have found that the nutrient profile in vermicompost is generally higher than traditional

growth; however, its use with high concentrations can inhibit plant growth. This can be caused by the high concentration of dissolved salts in vermicompost. For the use of vermicompost, you must use a moderate concentration level so that plants can experience maximum growth[7]. Vermicompost fertilizer contains soil nutrients that are useful for plants such as N, P, K, Ca, Mg, S, Fe, Mn, AI, Na, Cu, Zn, Bo, and Mo, depending on the material used. Vermicompost is a source of nutrients for soil microbes. With these nutrients, microbes that decompose organic matter will continue to grow and decompose organic matter more quickly. Therefore it can increase soil fertility[8]. Site-specific fertilization is a balanced and rational fertilization effort based on plant nutrient needs at specific locations[9]. The relationship between plant height growth and the number of pithy grains in plants had a correlation with the weight of the grain produced with a higher correlation value compared to other growth components such as number of tillers, dry weight of straw, number of panicles. The most influential indicators in paddy production are plant height and the number of pithy grains [10]. Prediction of paddy plant height as a result of treatment with vermicompost fertilizer on planting media is an important thing to do to find out the level of vermicompost fertilizer used can provide good paddy plant height based on the nutrient content produced.

compost. Vermicompost can significantly increase plant

A number of studies have been conducted to predict crop yields using various methods. The Support Vector Machines (SVM) method was used to predict rice yields in India with an accuracy rate of 78.76%[11]. Prediction of rice yields was also carried out using Artificial Neural Network (ANN) Multilayer Perception with an accuracy rate of 97.54%. The parameters used to consist of Rainfall, Minimum, Average, and Maximum Temperature, Evapotranspiration of Reference Plants, Area, Production, and Yield[12]. A neural network regression model was used to predict crop yields, where the data used were harvest cycle data in autumn and year-round data. The prediction model development used is ANN with three layers of neural networks. The results using a linear regression model of forwarding and backward propagation can predict the dependent variable with an accuracy rate of 82%[13]. The combination of the Random Forest (RF)

algorithm and the Deep Neural Network (DNN) algorithm with an integrated approach is used to predict the yield of rice production, where the accuracy of the proposed approach has a better accuracy value than the traditional random forest and deep neural network algorithms[14]. An artificial neural network model with a backpropagation-feed forward multilayer perceptron is used to predict wheat production by using weather data consisting of sunlight, frost, temperature, and rain as input data and wheat yield as output from the designed model[15]. Weather factors as input parameters and crop yields as output parameters are applied to the fuzzy logic system model to predict crop yields which are used as risk modeling for crop insurance based on the weather index to minimize damage to rice plants[16].

Previous studies used environmental parameters such as temperature, humidity, groundwater, rainfall, and light intensity. The main problem in the development of tidal land is high soil acidity, and the availability of nutrients in the soil is relatively low, so treatment to increase soil pH and nutrients by means of fertilization is very necessary to improve soil quality and increase paddy yields. This study aims to predict the height of paddy plants at the location of land that is given vermicompost fertilizer with several doses of treatment on tidal swampland using the ANFIS method. The input parameter used is the nutrient content of the soil (pH, N, P, and K) which has been treated with vermicompost fertilizer with three compositions, while the observation data for paddy plant height is used as an output parameter. To determine the level of prediction accuracy generated using the ANFIS method, the Mean Absolute Percentage Error (MAPE) method is used.

#### II. LITERATURE REVIEW

There are many applications of the ANFIS method for prediction purposes. Prediction of biodiesel cetane number with fatty acid methyl ester composition. The designed model consists of three fuzzy inference system structures, namely grid partitioning, subtractive grouping, and fuzzy c-means. The output of this model states that the FIS grid partition technique and fuzzy c-means have higher final desirability, respectively 0.857 and 0.718[17]. Fuzzy Logic Model, ANFIS, and Multiple Linear Regression were implemented to predict wheat yield by considering biomass parameters, extracted groundwater, radiation, and rain as input parameters. This model is useful for agricultural institutions to provide valuable information for farmers about the factors that have a high contribution to wheat production[18]. Prediction of tomato yield using the ANFIS model with environmental parameters as a reference. The parameters used are derived from plant growth model parameters such as temperature, Co2, vapor pressure deficit, yield, and radiation, with the resulting output being tomato crop yields[19]. The ANFIS model to obtain the optimal coagulation dose in water management installations is an effective method in its application [20]. Study and prediction of plant seedling growth in a greenhouse using the ANFIS model, where the input parameters consist of brightness intensity, temperature, air humidity, soil moisture, number of leaves, and plant width, and for the output parameter as the parameter that is used as a prediction is the length of the plant stem[21]. For crop yield prediction, predictions using the ANFIS model have better results than other prediction methods, namely: artificial neural network methods, Fuzzy Logic, and Multi Linear Regression [22]. Prediction of paddy plant height by treatment of organic vermicompost fertilizer on tidal soil is significant to determine the effect of vermicompost fertilizer dosage composition on paddy plant height.

#### III. METHODOLOGY

The research methodology flow chart is shown in Fig. 1. The initial stage of the study was carried out by identifying the problem, its the use of organic fertilizers such as vermicompost fertilizers which were implemented on tidal land for paddy plants. After that, data was collected, data was taken from recording the height growth of paddy plants on tidal land that had been applied with vermicompost fertilizer.

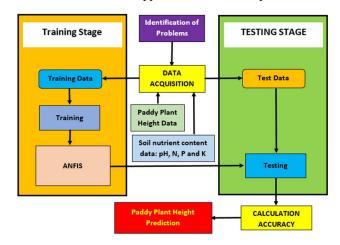


Fig. 1. Research Methodology Flowchart

#### A. Data Acquisition

The treatment of vermicompost fertilizer uses two factors, namely:

- 1. Factor 1: The dose of N and K fertilizers consists of two levels, namely:
- a) Urea fertilization dose is 200 kg/ha, KCl 100 kg/ha from the recommendation (D1) [23].
- b) Fertilization dose Urea 102 kg/ha, KCl 66 kg/ha from the calculation of the average initial soil analysis (D2)
- 2. Factor 2: Addition of vermicompost organic fertilizer consisting of 3 (three) levels, namely:
- a) Application of vermicompost fertilizer at a dose of 5 tons/ha (31.25 grams/10 kg of soil) (J1)
- b) Application of vermicompost fertilizer at a dose of 7.5 tons/ha (46.87 grams/10 kg of soil) (J2)
- c) Application of vermicompost fertilizer at a dose of 10 tons/ha (62.5 grams/10 kg of soil) (J3)

TABLE I. Vermicompost Fertilizer Treatment Plan
---

Treatment	Iteration(K)		
	1	2	3
D1J1	D1J1K1	D1J1K2	D1J1K3
D1J2	D1J2K1	D1J2K2	D1J2K3
D1J3	D1J3K1	D1J3K2	D1J3K3
D2J1	D2J1K1	D2J1K2	D2J1K3
D2J2	D2J2K1	D2J2K2	D2J2K3
D2J3	D2J3K1	D2J3K2	D2J3K3

Each treatment was made three replications, so the total number of treatments was  $2 \times 3 \times 3 = 18$  experimental pots. The floor plan of the 18 experimental pots is shown in table 1.

In each experimental pot (18 pots), laboratory testing was carried out to determine the pH, N, P, and K values contained in the soil that had been given vermicompost fertilizer. And we get five variables in the dataset, namely pH, N, P, K, and height of paddy plants, and the total data in the dataset is 18 data.

#### B. Adaptive Neuro Fuzzy Inference System (ANFIS)

ANFIS is a combination of fuzzy logic and artificial neural networks. The advantages possessed by fuzzy logic are in terms of doing qualitative modeling of human knowledge and applying the rule base as a basis for decision making. In comparison, the advantages possessed by artificial neural networks are in terms of recognizing a pattern, conducting learning, and training to solve problems without using mathematical models [24][21]. The first order Takagi Sugeno Kang fuzzy inference system is applied to the fuzzy inference system by considering the simplicity and ease of computation. If-then get two fuzzy rules like the following::

Rule 1: *if* (*x is* 
$$A_1$$
) and *if* (*y is*  $B_1$ ) then  $f_1 = \alpha_1 x + \beta_1 y + \gamma_1$  (1)

Rule 2: *if* (*x is*  $A_2$ ) and *if* (*y is*  $B_2$ ) then  $f_1 = \alpha_2 x + \beta_2 y + \gamma_2$  (2)

x and y are input variables,  $A_1$ ,  $A_2$ ,  $B_1$  and  $B_2$  are fuzzy sets which during the network training procedure are determined,  $f_1$  and  $f_2$  are outputs,  $\alpha_1$ ,  $\alpha_2$ ,  $\beta_1$ ,  $\beta_2$ ,  $\gamma_1$  and  $\gamma_2$  are linear parameters determined also during the procedure network training [25]. The structure of ANFIS which consists of 5 layers as shown in Fig. 2 [26]. The framework of the ANFIS method has 5 (five) layers, namely layer 1: fuzzification, layer 2: rules, layer 3: normalization layer, layer 4: defuzzification layer, and layer 5: single neuro result [27][28].

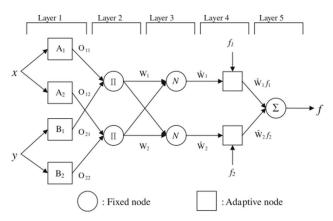


Fig. 2. ANFIS Structure

Layer 1: This layer is a fuzzification layer. In this layer, the output of each neuron is the degree of membership obtained from the input of the membership function. For example, the Gaussian membership function is shown as follows:

$$\mu[Z] = e^{\frac{1}{2} \left(\frac{Z-C}{\sigma}\right)^2} \tag{3}$$

Where Z is the input, in this case  $Z = \{Z_{t-1}, Z_{t-2}\}$  and  $\{c, \sigma\}$  are the parameters. Changes in the parameter values will cause changes in the shape of the resulting curve. These parameters are premise parameters **Layer 2:** This layer is a fixed neuron (II) which is the product of all inputs, namely:

$$w_k = \mu_{Ak} \cdot \mu_{Bk} \tag{4}$$

The AND operator is usually used. The result of this calculation is often also called the firing strength of the rule.

If the premise has more than two fuzzy associations then this function can be extended. Many rules are formed based on the number of nodes on this layer

**Layer 3:** The neurons contained in this layer are neurons with a fixed value (N) resulting from the calculation of the ratio of the firing power-k(wk) to the total number of firing strengths in the second layer, as follows:

$$\overline{w}_{k} = w_{k} w_{1} + w_{2}, i = 1, 2$$
 (5)

This result is called the normalized firing strength

Layer 4: In this layer, neurons are adaptive to the following outputs:

$$\overline{w}_{k}f_{k} = \overline{w}_{k}\left(q_{k}Z_{t-1} + r_{k}Z_{t-2} + s_{k}\right)$$
(6)

where  $\vec{wk}$  is normalized firing strength in the third layer and parameters qk, rk, and sk are neuron parameters. These parameters are called consequent parameters

Layer 5: This layer is a single neuron ( $\Sigma$ ) which is the sum of all outputs from the fourth layer, as follows:

$$\sum \overline{w}_k f_k = \frac{\sum_k w_k f_k}{\sum_k w_k} \tag{7}$$

#### IV. RESULT AND DISCUSSION

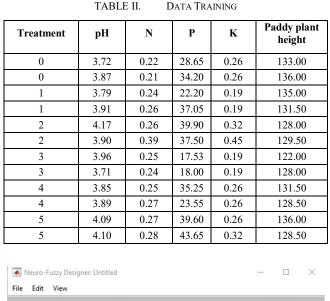
In this study, ANFIS was used to predict the height of paddy plants based on the content of pH, N, P, and K in the soil that had been applied with vermicompost fertilizer. The data were obtained from observations of the height of paddy plants grown in the greenhouse and the results of soil nutrient content tests in the soil laboratory of Sriwijaya University.

#### A. Dataset

The dataset formed from observational data and laboratory test data consisted of vermicompost fertilization treatment data, soil pH, nutrient content of N, P, K, and height of paddy plants in each treatment. The number of data in the dataset is 18 data.

#### B. Data Training

The total training data used for learning needs is 15 data or 72% of the total data in the dataset, as shown in table 2. The data will be processed by a prediction system with the ANFIS algorithm. For treatment data that will be entered into training data in the ANFIS system, because the data is in the form of a string, the data must be converted into integers, so for treatment data, it becomes D1J1 = 0, D1J2 = 1, D1J3 = 2, D2J1= 3, D2J2 = 4 and D2J3 = 5. After the training data is loaded in the ANFIS system before the training process is carried out, there are several things that must be done, namely; we need to scale for training data on member function. For treatment, there are six scales determined because there are six treatments carried out. Meanwhile, the pH, N, P, and K data are made in 3 scales, namely low, medium and high. The type of member function used for this training is using the Triangle Membership function. In the data training process, it is necessary to determine the epoch value to get the error tolerance value. In this process, we try three epoch values, namely 20, 40, and 60. From the test results obtained for epoch 20, the tolerance error is 0.000281, for epoch 40 and 60, the tolerance error is 0.00018867; from this result, we use epoch value 40 for the data training process in the ANFIS system, the results can be seen in Fig. 3



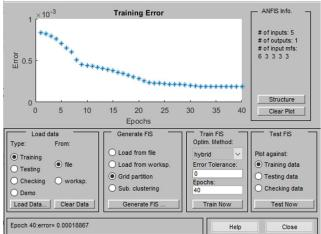


Fig. 3. Process training data with epoch=40

For the fuzzy logic designer in the ANFIS system, Fuzzy Logic Sugeno is used here, which is drawn in Fig. 4 there are 5 input variables (Treatment, pH, N, P, and K) and 1 output, namely the height of paddy plants.

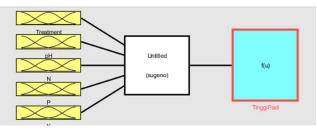


Fig. 4. Fuzzy Logic Designer

#### C. Rules Based

The rules obtained are based on 6 parameters (Treatment, pH, N, P, K and Plant Height) and each parameter has 3 fuzzy classifications except for treatment which has 6 fuzzy classifications, then 486 rules are obtained. Based on the rules obtained, then we can test the prediction of paddy plant height based on the inputted pH, N, P and K values. The relationship between input and output parameters can be shown in the form of a three-dimensional (3D) surface diagram as shown in Fig. 5. Fig.5 shows a 3D surface diagram of the relationship between the input parameters pH and K, pH and P, pH and N

and pH and treatment. doses of vermicompost fertilizer on paddy plant height.

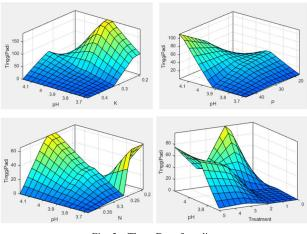


Fig. 5. Three-D surface diagram

#### D. Accuracy

To determine the level of accuracy of forecasting or prediction results, the MAPE method is used for validation. This method is used to find the absolute error value in each period and its value is divided by the actual value observed in that period [29]. The formula used to calculate MAPE is:

$$MAPE = \frac{1}{n} \sum_{i=1}^{n} \left[ \frac{A_t - P_t}{A_t} \right] x \ 100\%$$
(8)

The results of calculations using the MAPE method are based on actual test results data and predicted data, the percentage error using the MAPE method was 3.53%, and the accuracy of the prediction of paddy plant height in this study reached 96.47%..

#### CONCLUSION

Based on the results of research and testing that has been carried out using the ANFIS method in predicting the height of paddy plants to the treatment of vermicompost organic fertilizer, the results show that the level of accuracy of predicting paddy plant height using MAPE reaches 96.47% with an error of 3.53% and for data training using epoch 40 obtained an error of 0.00018867. Based on the Three-D surface diagram, it can be seen that the parameters pH, N, P, and K greatly affect the growth of paddy plant height.

#### ACKNOWLEDGMENT

Finally, the author would like to thank all those who have helped and provided criticism and suggestions for this research to be completed on time. The author would like to thank the Green House and the Laboratory of Chemistry, Biology and Soil Fertility Sriwijaya University for supporting this research and LPPM MDP University for supporting the publication of the results of this research.

#### REFERENCES

- D. M. Arsyad, B. B. Saidi, and Enrizal, "Pengembangan inovasi pertanian di lahan rawa pasang surut mendukung kedaulatan pangan," *J. Pengemb. Inov. Pertan.*, vol. 7, no. 4, pp. 169–176, 2013.
- [2] S. Muhrizal, J. Shamshuddin, I. Fauziah, and M. A. H. Husni, "Changes in iron-poor acid sulfate soil upon submergence," *Geoderma*, vol. 131, no. 1–2, pp. 110–122, 2006, doi: 10.1016/j.geoderma.2005.03.006.

- [3] M. Kawahigashi, N. Minh Do, V. B. Nguyen, and H. Sumida, "Effect of land developmental process on soil solution chemistry in acid sulfate soils distributed in the Mekong Delta, Vietnam," *Soil Sci. Plant Nutr.*, vol. 54, no. 3, pp. 342–352, 2008, doi: 10.1111/j.1747-0765.2008.00256.x.
- [4] A. Wijanarko and A. Taufiq, "Effect of lime application on soil properties and soybean yield on tidal land," *Agrivita*, vol. 38, no. 1, pp. 14–23, 2016, doi: 10.17503/agrivita.v38i1.683.
- [5] M. Anda and D. Subardja, "Assessing soil properties and tidal behaviors as a strategy to avoid environmental degradation in developing new paddy fields in tidal areas," *Agric. Ecosyst. Environ.*, vol. 181, pp. 90–100, 2013, doi: 10.1016/j.agee.2013.09.016.
- [6] Y. H. Indriani, "Membuat Kompos Secara Kilat, Penebar Swadaya, Jakarta," Kanno, TM Saito, Y. Ando, MCM Macedo, T. Nakamura .... 2004.
- [7] S. L. Lim, T. Y. Wu, P. N. Lim, and K. P. Y. Shak, "The use of vermicompost in organic farming: Overview, effects on soil and economics," *J. Sci. Food Agric.*, vol. 95, no. 6, pp. 1143–1156, 2015, doi: 10.1002/jsfa.6849.
- [8] B. Purnomo, Kajian Penambahan Vermikompos dan Pupuk Anorganik terhadap Kualitas Hasil Tanaman Padi (Oryza Sativa L) di Lahan Sawah Palur Sukoharjo. digilib.uns.ac.id, 2011.
- [9] A. Dobermann and T. H. Fairhurst, "Rice straw management," Better Crop. Int., vol. 16, no. May, pp. 7–11, 2002.
- [10] E. Safriyani, M. Hasmeda, M. Munandar, and F. Sulaiman, "Korelasi Komponen Pertumbuhan dan Hasil pada Pertanian Terpadu Padi-Azolla," *J. Lahan Suboptimal*, vol. 7, no. 1, pp. 59– 65, 2019, doi: 10.33230/jlso.7.1.2018.344.
- [11] N. Gandhi, O. Petkar, L. J. Armstrong, and A. K. Tripathy, "Rice crop yield prediction in India using support vector machines," 2016 13th Int. Jt. Conf. Comput. Sci. Softw. Eng. JCSSE 2016, no. 2010, pp. 11–15, 2016, doi: 10.1109/JCSSE.2016.7748856.
- [12] N. Gandhi, O. Petkar, and L. J. Armstrong, "Rice crop yield prediction using artificial neural networks," *Proc. - 2016 IEEE Int. Conf. Technol. Innov. ICT Agric. Rural Dev. TIAR 2016*, no. Tiar, pp. 105–110, 2016, doi: 10.1109/TIAR.2016.7801222.
- [13] S. S. Kale and P. S. Patil, "A Machine Learning Approach to Predict Crop Yield and Success Rate," 2019 IEEE Pune Sect. Int. Conf. PuneCon 2019, pp. 1–5, 2019, doi: 10.1109/PuneCon46936.2019.9105741.
- [14] B. E and G. A, "Rice Crop Yield Prediction Using Random Forest and Deep Neural Network - An Integrated Approach," SSRN Electron. J., no. Icsmdi, 2021, doi: 10.2139/ssrn.3852547.
- [15] M. K. A. Kadir, M. Z. Ayob, and N. Miniappan, "Wheat yield prediction: Artificial neural network based approach," 2014 4th Int. Conf. Eng. Technol. Technopreneuship, ICE2T 2014, vol. 2014-Augus, pp. 161–165, 2015, doi: 10.1109/ICE2T.2014.7006239.
- [16] M. K. D. Kithmini, "Fuzzy Logic-Based Paddy Yield Prediction to Facilitate Weather Index-Based Crop Insurance," pp. 34–39, 2021.
- [17] M. Mostafaei, "ANFIS models for prediction of biodiesel fuels cetane number using desirability function," *Fuel*, vol. 216, no. September 2017, pp. 665–672, 2018, doi: 10.1016/j.fuel.2017.12.025.
- [18] A. Shastry, H. A. Sanjay, and M. Hegde, "A Parameter based ANFIS Model for crop yield prediction," pp. 253–257, 2015.
- [19] K. Qaddoum, E. Hines, and D. Illiescu, "Adaptive neuro-fuzzy modeling for crop yield prediction," *Recent Res. Artif. Intell. Knowl. Eng. Data Bases - 10th WSEAS Int. Conf. Artif. Intell. Knowl. Eng. Data Bases, AIKED'11*, pp. 199–204, 2011.
- [20] S. Narges, A. Ghorban, K. Hassan, and K. Mohammad, "Prediction of the optimal dosage of coagulants in water treatment plants through developing models based on artificial neural network fuzzy inference system (ANFIS)," J. Environ. Heal. Sci.

Eng., 2021, doi: 10.1007/s40201-021-00710-0.

- [21] S. Ayu Widiana, S. Suryono, and B. Warsito, "Plant Seeds Growth Prediction on Greenhouse Using Adaptive Neuro Fuzzy Inference System (ANFIS) Method," *E3S Web Conf.*, vol. 202, pp. 4–11, 2020, doi: 10.1051/e3sconf/202020214008.
- [22] K. Menaka and N. Yuvaraj, "A Survey on Crop Yield Prediction Models," *Indian J. Innov. Dev.*, vol. 5, pp. 1–7, 2016.
- [23] S. Subowo, N. P. S. Ratimi, and ..., "Pengaruh Ameliorasi Tanah Rawa Pasang Surut untuk Meningkatkan Produksi Padi Sawah dan Kandungan Besi dalam Beras," ... *Tanah dan Iklim*, 2013, [Online]. Available: http://ejurnal.litbang.pertanian.go.id/index.php/jti/article/view/63 32.
- [24] S. M. Shafaei, M. Loghavi, and S. Kamgar, "Appraisal of Takagi-Sugeno-Kang type of adaptive neuro-fuzzy inference system for draft force prediction of chisel plow implement," *Comput. Electron. Agric.*, vol. 142, no. September, pp. 406–415, 2017, doi: 10.1016/j.compag.2017.09.023.
- [25] J. Da Wu, C. C. Hsu, and H. C. Chen, "An expert system of price forecasting for used cars using adaptive neuro-fuzzy inference," *Expert Syst. Appl.*, vol. 36, no. 4, pp. 7809–7817, 2009, doi: 10.1016/j.eswa.2008.11.019.
- [26] M. Alizadeh, M. Gharakhani, E. Fotoohi, and R. Rada, "Design and analysis of experiments in ANFIS modeling for stock price prediction," *Int. J. Ind. Eng. Comput.*, vol. 2, no. 2, pp. 409–418, 2011, doi: 10.5267/j.ijiec.2011.01.001.
- [27] R. Ata and Y. Kocyigit, "An adaptive neuro-fuzzy inference system approach for prediction of tip speed ratio in wind turbines," *Expert Syst. Appl.*, vol. 37, no. 7, pp. 5454–5460, 2010, doi: 10.1016/j.eswa.2010.02.068.
- [28] J. S. R. Jang, C. T. Sun, and E. Mizutani, "Neuro-Fuzzy and Soft Computing-A Computational Approach to Learning and Machine Intelligence [Book Review]," *IEEE Trans. Automat. Contr.*, vol. 42, no. 10, pp. 1482–1484, 2005, doi: 10.1109/tac.1997.633847.
- [29] A. A. Zakri, M. W. Mustafa, and I. Tribowo, "ANFIS Design Based on Prediction Models for the Photovoltaic System," *Proc.* 2019 4th Int. Conf. Sustain. Inf. Eng. Technol. SIET 2019, pp. 234– 239, 2019, doi: 10.1109/SIET48054.2019.8986133.